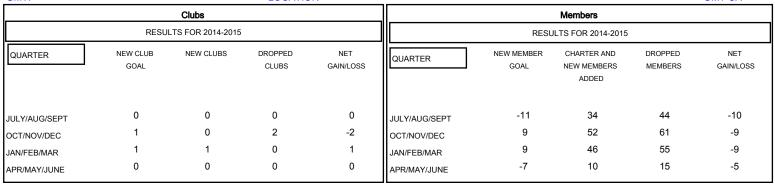


MONTHLY MEMBERSHIP PROGRESS REPORT

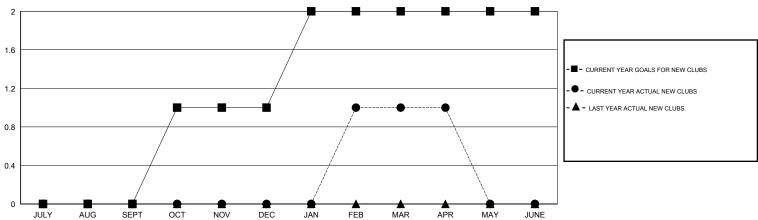
District 16 N

Results as of: 4/30/2015

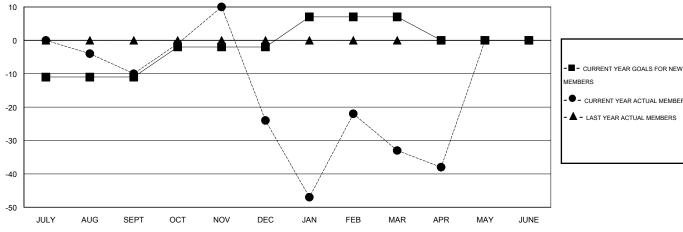
OPEN LOCATION NEW JERSEY GMT CA 1



GOALS AND ACTUAL NEW CLUBS CUMULATIVE







MEMBERS
- ● - CURRENT YEAR ACTUAL MEMBERS
- ▲ - LAST YEAR ACTUAL MEMBERS

DROPPED CLUBS: 2	
DROPPED MEMBERS	
DECEASED	16

16	С
28	A
.312	

34 CLUBS OF 67 ADDED 1 OR MORE
NEW MEMBERS

GENDER DISTRIBUTION		
MALE	1,2	
FEMALE	457	

1,257 (73.34%) 457 (26.66%)

CLICK HERE FOR HEALTH SSESSMENT DATA

FAMILY UNIT MEMBERS HEAD OF HOUSEHOLD

NON-HEAD OF HOUSEHOLD

276 132

136 180

OTHER

CLUB CANCELLED

144